	SHEET LIST
SHEET NO.	SHEET NAME
A0.10	COVER SHEET
AU. 1U	COVER SHEET
A1.10	EXISTING FLOOR PLANS
A1.12	DEMOLITION PLAN
A1.20	PROPOSED FLOOR PLANS
A1.30	REFLECTED CEILING PLANS/ELECTRICAL PLANS
	LATOUEN DI ANI AND ELEVATIONO
A1.40	KITCHEN PLAN AND ELEVATIONS
A1.41	BATHROOM DETAILS
A2.10	EXTERIOR ELEVATIONS
A2.11	EXTERIOR ELEVATIONS
A2.20	BUILDING SECTIONS
AZ.ZU	BUILDING SECTIONS
A3.10	WALL SECTIONS
A.5. 4.0	
A5.10	SCHEDULES
A8.11	3D VIEWS

#### **GENERAL NOTES:**

- 1. Verify all conditions shown in the drawings with existing conditions and notify architect of any discrepancies before proceeding.
- 2. Where no construction details are shown, such details shall be similar to details for like conditions that are detailed in the drawings.
- 3. The contractor shall take precautions to locate and protect concealed conduit, piping, or structure to remain.
- 4. Neither the architect nor the owner will enforce safety measures or regulations. The contractor
- shall be solely responsible for conforming to local, state, and federal heath and safety standards. 5. All openings at joints, sill plates, and openings for utility services shall be caulked and sealed.
- 6. Unless otherwise noted, dimensions are assumed to be:
- Plumb
- Level
- Square
- Parallel To established axes or baselines
- As established by dimensional or angular rotations
- 7. See specifications for additional schedules, materials, and requirements.
- 8. The scope of work indicated in these drawings and their associated specifications constitutes the
- construction contract and supercedes any other documents outlining the scope.
- 9. To the best of the Architects' knowledge, information, and belief, these drawings conform to the requirements of the CO state building codes. These drawings do not reflect the full scope of Work required to construct the Work. The contractor is solely responsible for executing the Work in compliance with applicable building codes and with other ordinances and standards. The Architect makes no warranties, expressed, or implied.



VICINITY MAP

#### PROJECT DESCRIPTION:

This project is a full interior renovation of an existing lower-level condominium unit in the Telluride Lodge.

## **CODE AND ZONING INFORMATION:**

TOWN OF TELLURIDE; ACCOMMODATIONS DISTRICT 2 ZONING

**BUILDING CODE** IRC 2018

AUTOMATIC SPRINKLER PER NFDA

INTERIOR RENOVATIONS, NEW WINDOWS AND DOORS, SCOPE OF WORK MINOR EXPANSION OF BULDING ENVELOPE TO INFILL EXISTING NICHE, FIRE SPRINKLERS

# PROJECT TEAM:

#### OWNER:

ANDREW WEBER AND HEATHER KOVICH P.O. BOX 1901 SHIPROCK, NM 87420 206-250-6887 andrewjweber@yahoo.com

# ARCHITECT:

ETHAN LACY P.O. BOX 4589 SHIPROCK, NM 87420 617.803.8869 ethanlacy@gmail.com

#### **GENERAL CONTRACTOR:**

KEES INDUSTRIES, LLC **BLAKE KEES** PO BOX 462 PLACERVILLE, CO 81430 P. 970-729-1731 BLAKEGKEES@GMAIL.COM

#### STRUCTURAL:

TELLURIDE ENGINEERING LLC PO BOX 4045 TELLURIDE, CO 81435 P. 970.728.5440 JGARDNER.PE@GMAIL.COM



ETHAN LACY // DESIGN + ARCHITECTURE

PO Box 4589 Shiprock, NM 87420 617.803.8869 ethanlacy@gmail.com

STAMP



SUBMITTAL March 20, 2024

Permit Drawings

**REVISIONS** 

Weber-Kovich Residence 747 W PACIFIC AVE UNIT 531 Telluride Lodge

Telluride, CO 81435 Andrew Weber and Heather

Kovich

SHEET TITLE

**COVER SHEET** 

PROJECT NUMBER

SHEET NUMBER

2301

A0.10



ROOM AREA SUMMARY - By Level

ROOM NAME AREA

Bedroom Level 147 SF Bedroom 147 SF Bedroom 47 SF Bathroom Shower Rm 19 SF 26 SF 10 SF Laundry 11 SF Closet Closet 11 SF Closet 11 SF

Closet

Living Level	
Living/Dining	329 SF
Kitchen	74 SF
Stair	17 SF
Stair	16 SF
	436 SF

10 SF 438 SF

Entry Level		
Entry	19 SF	
	19 SF	
Grand total	803 CE	

ETHAN LACY // DESIGN + ARCHITECTURE

PO Box 4589 Shiprock, NM 87420 617.803.8869

ethanlacy@gmail.com

STAMP



SUBMITTAL

March 20, 2024

Permit Drawings

**REVISIONS** 

# DATE

Weber-Kovich Residence
747 W PACIFIC AVE UNIT 531
Telluride Lodge
Telluride, CO 81435

Andrew Weber and Heather Kovich

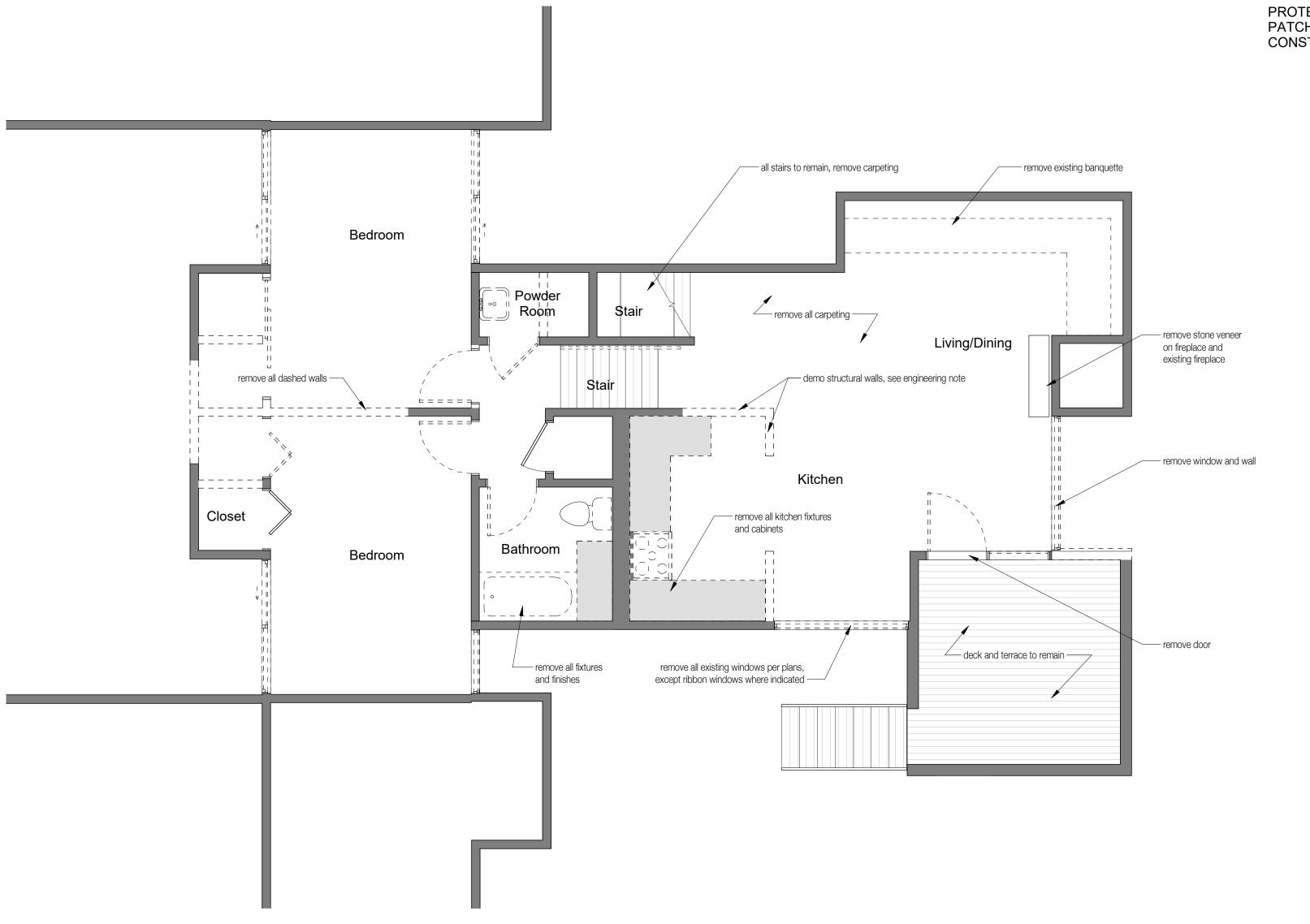
SHEET TITLE

EXISTING FLOOR PLANS

PROJECT NUMBER

2301

SHEET NUMBER



### **GENERAL DEMOLITION NOTES:**

DASHED LINES INDICATE REMOVAL OF EXISTING

DEMOLITION INDICATED IS FOR GENERAL REFERENCE PURPOSES ONLY AND IS NOT INTENDED TO IDENTIFY ALL OF THE DEMOLITION, REMOVAL OF FINISHES, ETC. GENERAL CONTRACTOR SHALL BE RESPONSIBLE FOR ALL DEMOLITION NECESSARY TO ACCOMMODATE NEW WORK WHETHER INDICATED OR NOT.

NO WORK IS AUTHORIZED IF IT EXPANDS THE ORIGINAL SCOPE OF WORK UNLESS IT IS APPROVED IN WRITING BY THE OWNER/ARCHITECT. ANY WORK UNDERTAKEN BY THE CONTRACTOR AND ANY ADDITIONAL REQUIRED DOCUMENTATION OR COST TO THE PROJECT WITHOUT PRIOR WRITTEN APPROVAL IS THE SOLE RESPONSIBILITY OF THE CONTRACTOR.

VERIFY EXISTING STRUCTURE PRIOR TO DEMOLITION. STRUCTURAL ENGINEER TO APPROVE ALL STRUCTURAL WORK AND MODIFICATIONS.


ANY DISCREPANCIES ARE TO BE BROUGHT TO THE ATTENTION OF THE ARCHITECT.

PROTECT ALL AREAS OF EXTERIOR FINISH ADJACENT TO DEMOLISHED ELEMENTS. PATCH AND REPAIR TO MATCH EXISTING CONDITIONS IF AFFECTED DURING CONSTRUCTION.

ETHAN LACY //
DESIGN + ARCHITECTURE

PO Box 4589 Shiprock, NM 87420 617.803.8869 ethanlacy@gmail.com

STAMP



SUBMITTAL March 20, 2024

Permit Drawings

REVISIONS

# DATE

Weber-Kovich Residence

747 W PACIFIC AVE UNIT 531 Telluride Lodge Telluride, CO 81435

Andrew Weber and Heather Kovich

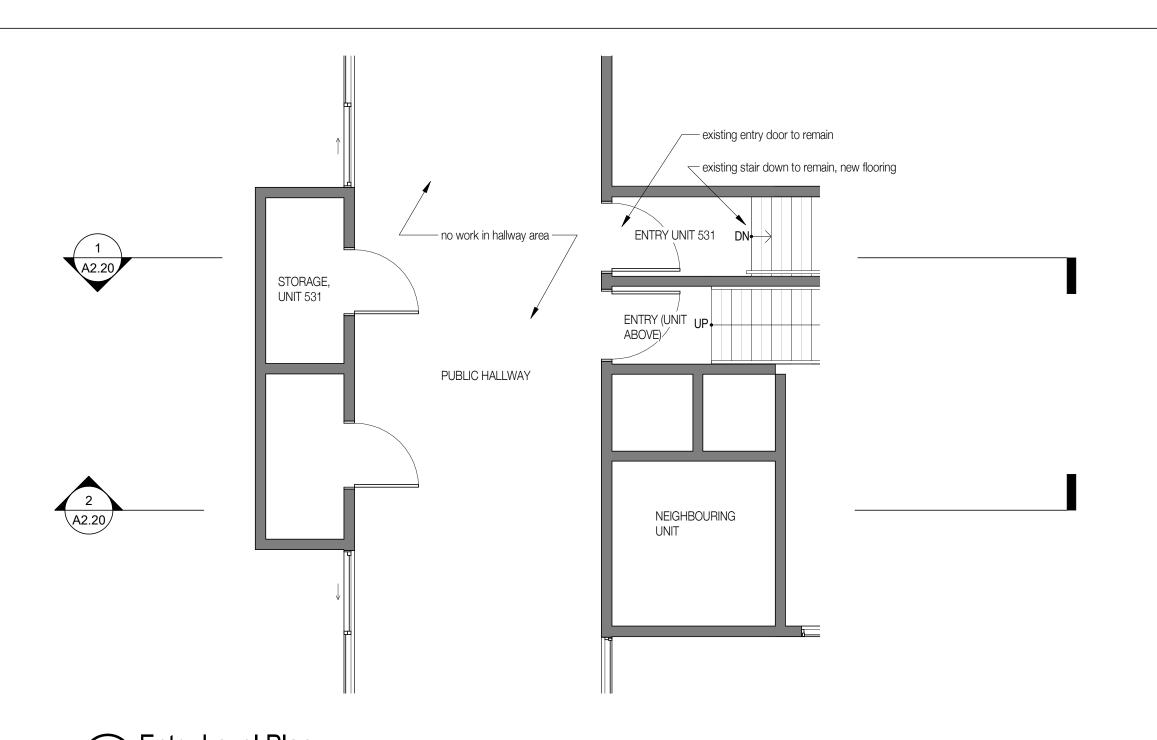
SHEET TITLE

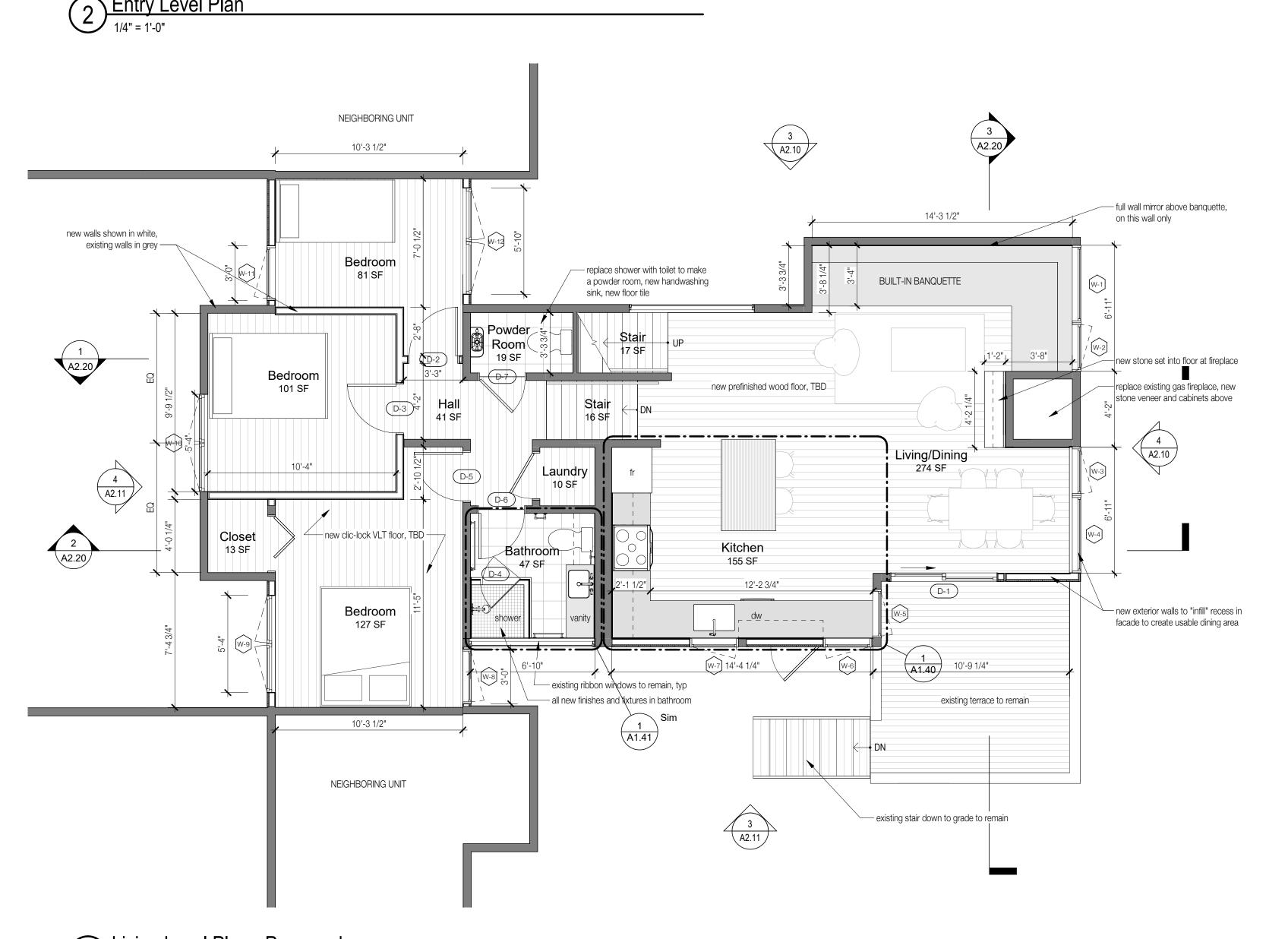
**DEMOLITION PLAN** 

PROJECT NUMBER

2201

SHEET NUMBER





ROOM AREA SUMMARY - By Level Proposed

ROOM NAME AREA

Bedroom Level

Bedroom 81 SF
Bathroom 47 SF

 Bedroom
 81 SF

 Bathroom
 47 SF

 Laundry
 10 SF

 Closet
 13 SF

 Bedroom
 127 SF

 Bedroom
 101 SF

 Hall
 41 SF

 Powder Room
 19 SF

 437 SF


Kitchen	155 SF
Living/Dining	274 SF
Stair	16 SF
Stair	17 SF
	463 SF
Grand total	900 SF

Note: table depicts NET square footage

PO Box 4589 Shiprock, NM 87420 617.803.8869 ethanlacy@gmail.com

ETHAN LACY //

DESIGN + ARCHITECTURE



SUBMITTAL
March 20, 2024
Permit Drawings

REVISIONS

# DATE

Weber-Kovich Residence
747 W PACIFIC AVE UNIT 531
Telluride Lodge
Telluride, CO 81435

DESCRIPTION

Andrew Weber and Heather Kovich

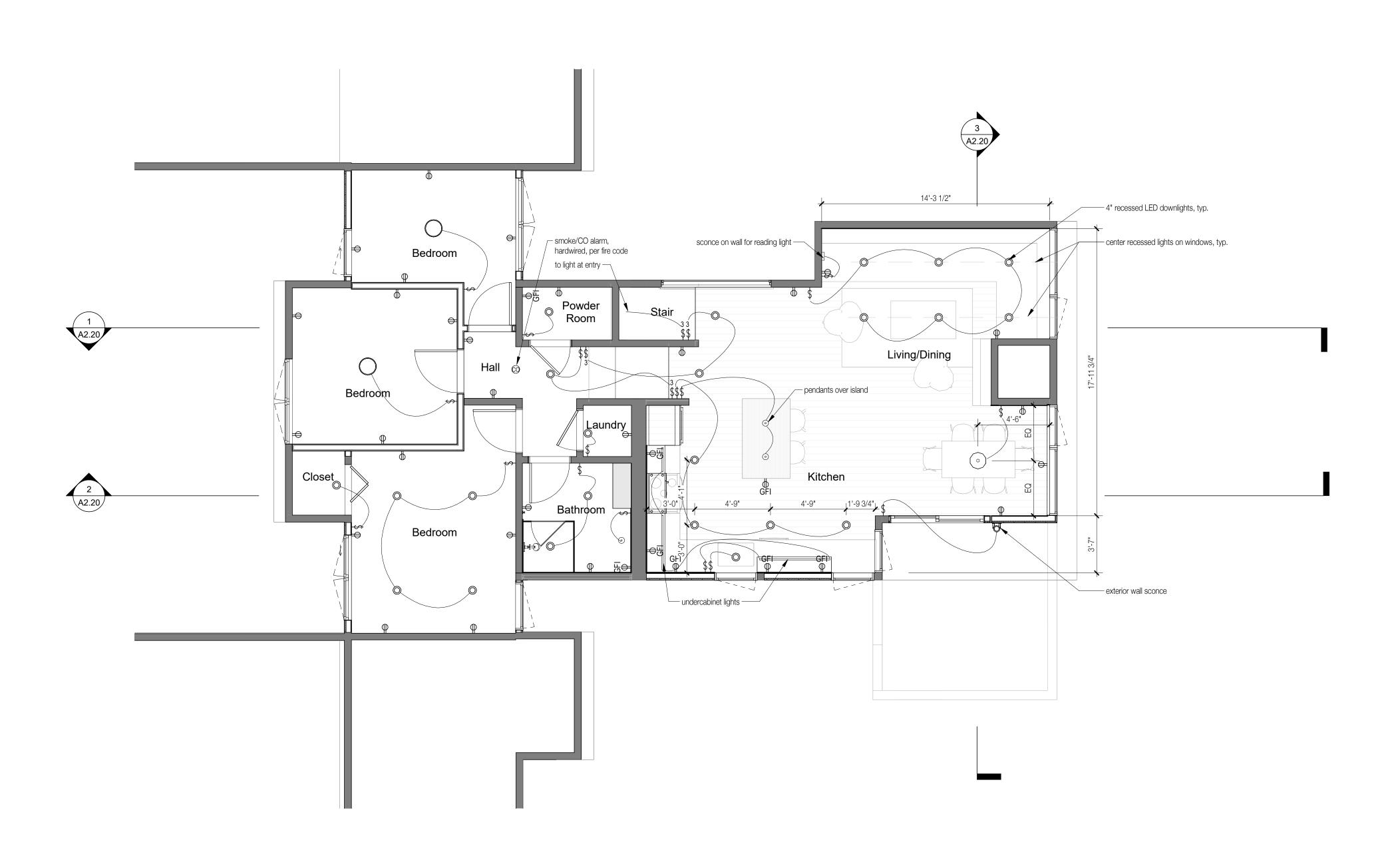
SHEET TITLE

PROPOSED FLOOR PLANS

PROJECT NUMBER

2301

SHEET NUMBER



2 RCP/Electrical Plan
1/4" = 1'-0"

GENERAL NOTES, RCP AND POWER AND SWITCHING:

SEE SPECIFICATIONS FOR ADDITIONAL REQUIREMENTS.

POWER AND SWTICHNG PLAN REPRESENTS THE DESIRED ARCHITECTURAL LOCATION OF RECEPTACLES AND SWITCHES AND IS IN NO WAY COMPREHENSIVE OR CONCLUSIVE. CONTRACTOR SHALL CONFIRM THAT NEW RECEPTACLES AND SWITCHING IN CONJUNCTION WITH THAT WHICH IS EXISTING SHALL MEET ALL REQUIREMENTS BY CODE.

PROVIDE POWER TO ALL EQUIPMENT, APPLIANCES AND LIGHTING SHOWN ON OTHER DRAWINGS OR INDICATED IN THE SPECIFICATIONS.

MOUNT DEVICES 18" ABOVE FINISH FLOOR OR 6" ABOVE WORK SURFACE UNLESS OTHERWISE NOTED.

GANG ADJACENT DEVICES INCLUDING POWER TELEPHONE AND CABLE TV BEHIND SINGLE COVERPLATES.

SEE ELEVATIONS AND CASEWORK DETAILS FOR FURTHER INFORMATION.

ALL LIGHTS IN LIVING SPACES TO BE ON DIMMERS.

REVIEW SWITCHING DIMMING AND FUNCTION WITH ARCHITECT AND OWNER.

FIRE SPRINKLER LOCATIONS TO BE DETERMINED BY FIRE SPRINKLER INSTALLER TO MEET ALL BUILDING CODES.

ETHAN LACY // DESIGN + ARCHITECTURE

PO Box 4589 Shiprock, NM 87420 617.803.8869 ethanlacy@gmail.com

STAMP



SUBMITTAL March 20, 2024

**REVISIONS** 

# DATE

Permit Drawings

Weber-Kovich Residence
747 W PACIFIC AVE UNIT 531

Telluride Lodge Telluride, CO 81435

Andrew Weber and Heather Kovich

SHEET TITLE

REFLECTED CEILING PLANS/ELECTRICAL PLANS

PROJECT NUMBER

2301

SHEET NUMBER



PO Box 4589 Shiprock, NM 87420



SUBMITTAL March 20, 2024

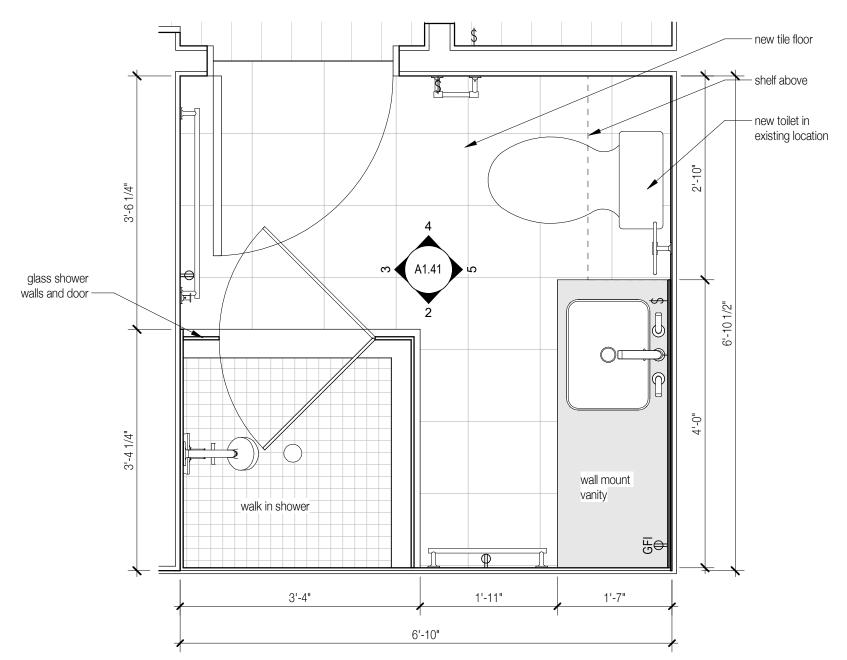
Weber-Kovich Residence 747 W PACIFIC AVE UNIT 531 Telluride Lodge Telluride, CO 81435

Andrew Weber and Heather

KITCHEN PLAN AND **ELEVATIONS** 

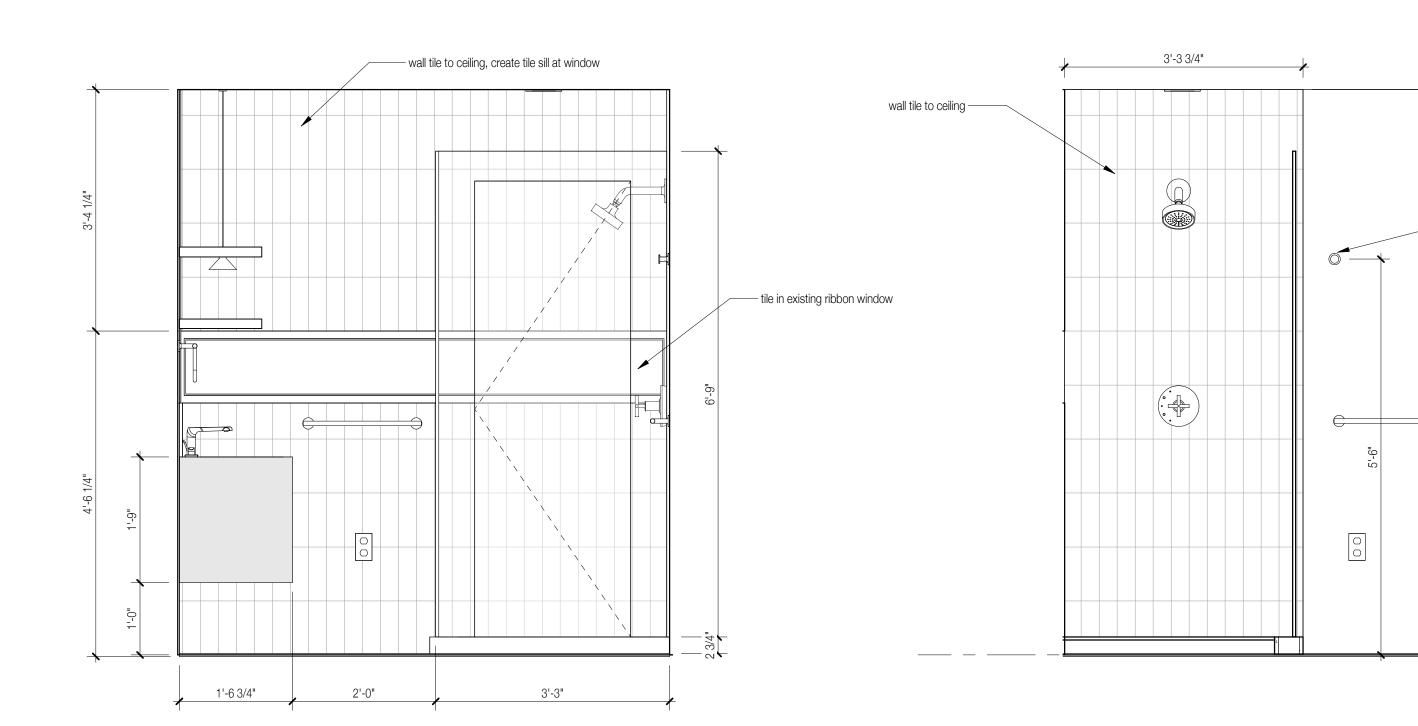
PROJECT NUMBER

SHEET NUMBER



Enlarged Plan Bathroom

3/4" = 1'-0"

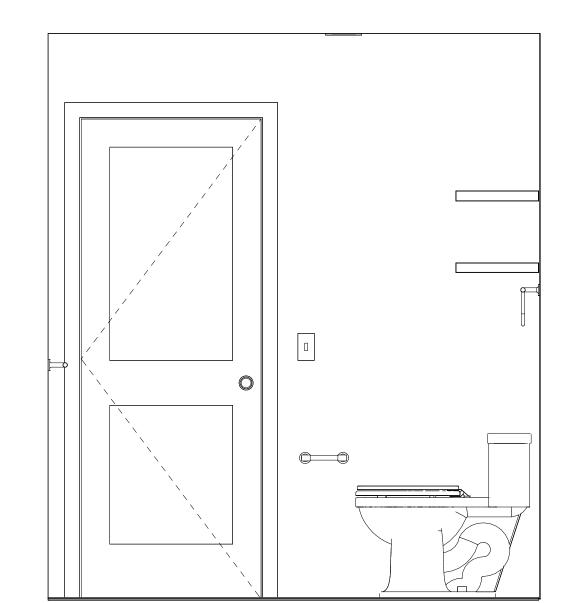


South Elevation Bathroom

3/4" = 1'-0"

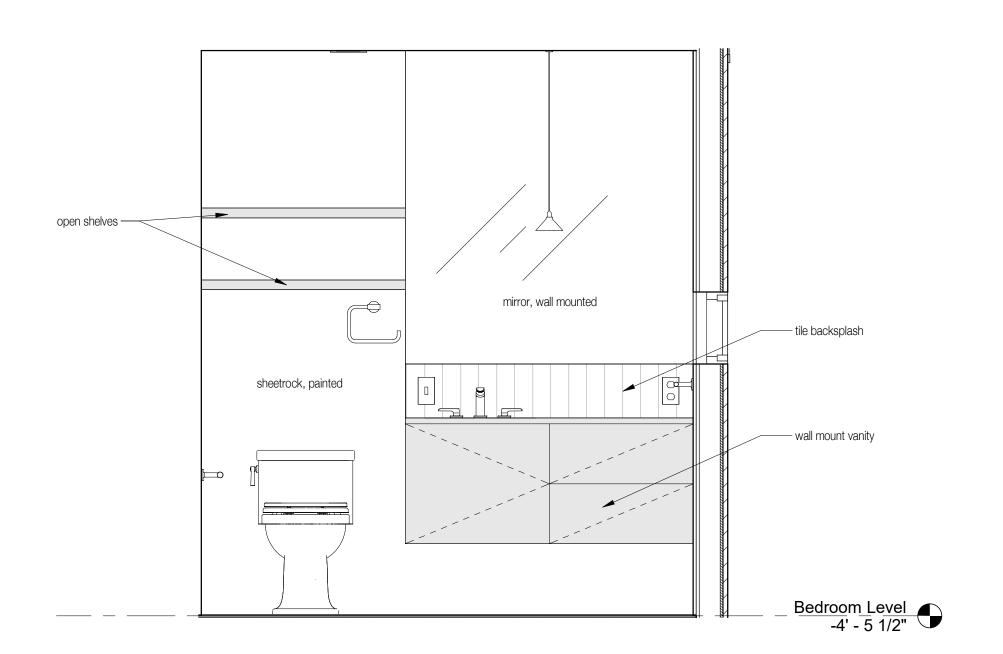
West Elevation Bathroom

3/4" = 1'-0"



North Elevation Bathroom

3/4" = 1'-0"



5 East Elevation Bathroom
3/4" = 1'-0"


ETHAN LACY //
DESIGN + ARCHITECTURE

PO Box 4589 Shiprock, NM 87420 617.803.8869 ethanlacy@gmail.com

towel hook

30" towel bar

Bedroom Level -4' - 5 1/2" STAMP



SUBMITTAL
March 20, 2024
Permit Drawings

**REVISIONS** 

# DATE

Weber-Kovich Residence
747 W PACIFIC AVE UNIT 531
Telluride Lodge
Telluride, CO 81435

DESCRIPTION

Andrew Weber and Heather Kovich

SHEET TITLE

BATHROOM DETAILS

PROJECT NUMBER

2301

SHEET NUMBER



> PO Box 4589 Shiprock, NM 87420 ethanlacy@gmail.com



SUBMITTAL

March 20, 2024 Permit Drawings

**REVISIONS** 

Weber-Kovich Residence 747 W PACIFIC AVE UNIT 531

Andrew Weber and Heather

SHEET TITLE

**EXTERIOR ELEVATIONS** 

PROJECT NUMBER

SHEET NUMBER

A2.10



> PO Box 4589 Shiprock, NM 87420 617.803.8869



SUBMITTAL

Permit Drawings

**REVISIONS** 

Weber-Kovich Residence 747 W PACIFIC AVE UNIT 531

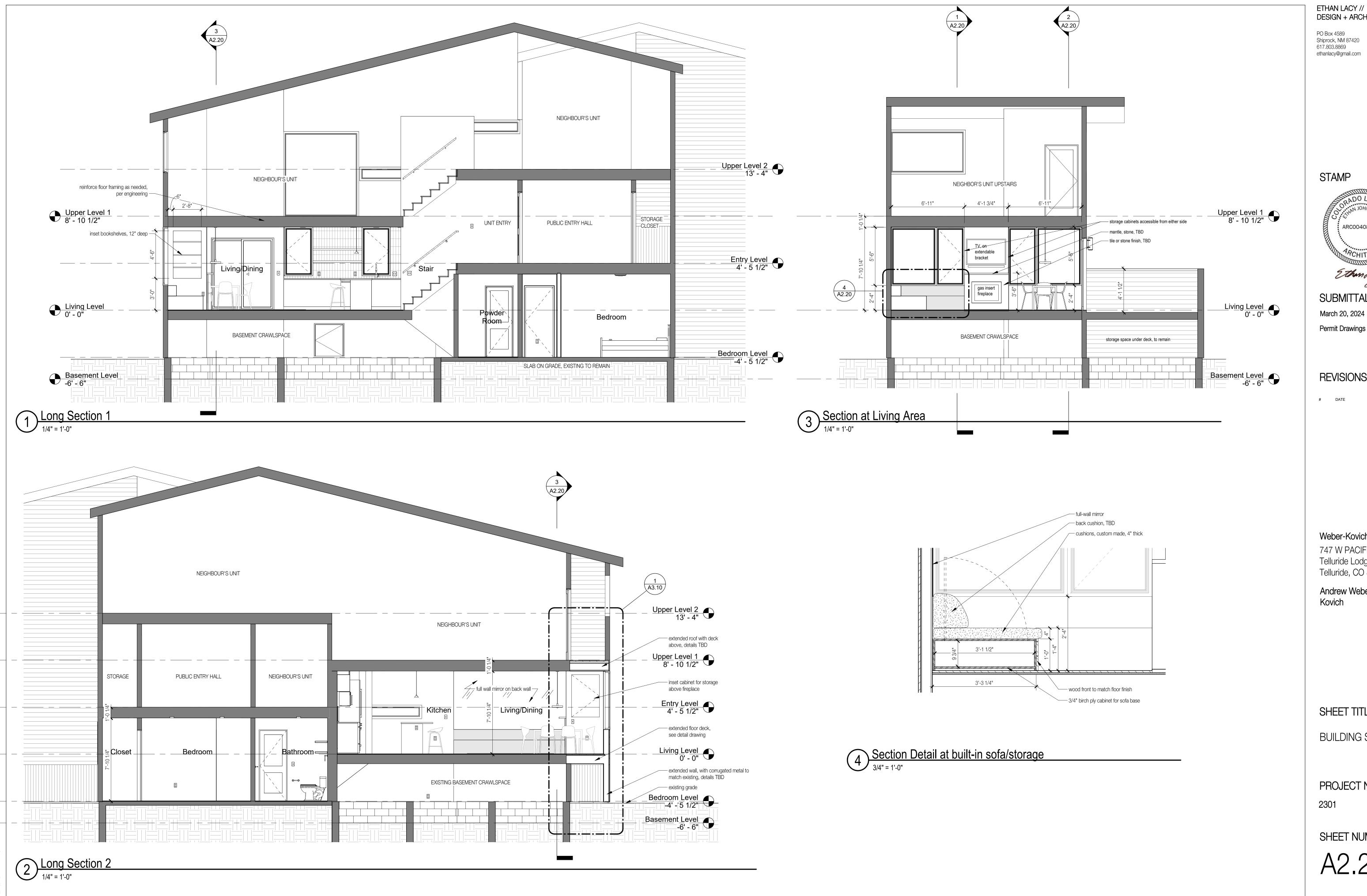
Andrew Weber and Heather

**EXTERIOR ELEVATIONS** 


PROJECT NUMBER

SHEET NUMBER

A2.11



> Shiprock, NM 87420 ethanlacy@gmail.com



SUBMITTAL March 20, 2024

**REVISIONS** 

Weber-Kovich Residence 747 W PACIFIC AVE UNIT 531 Telluride Lodge Telluride, CO 81435

Andrew Weber and Heather

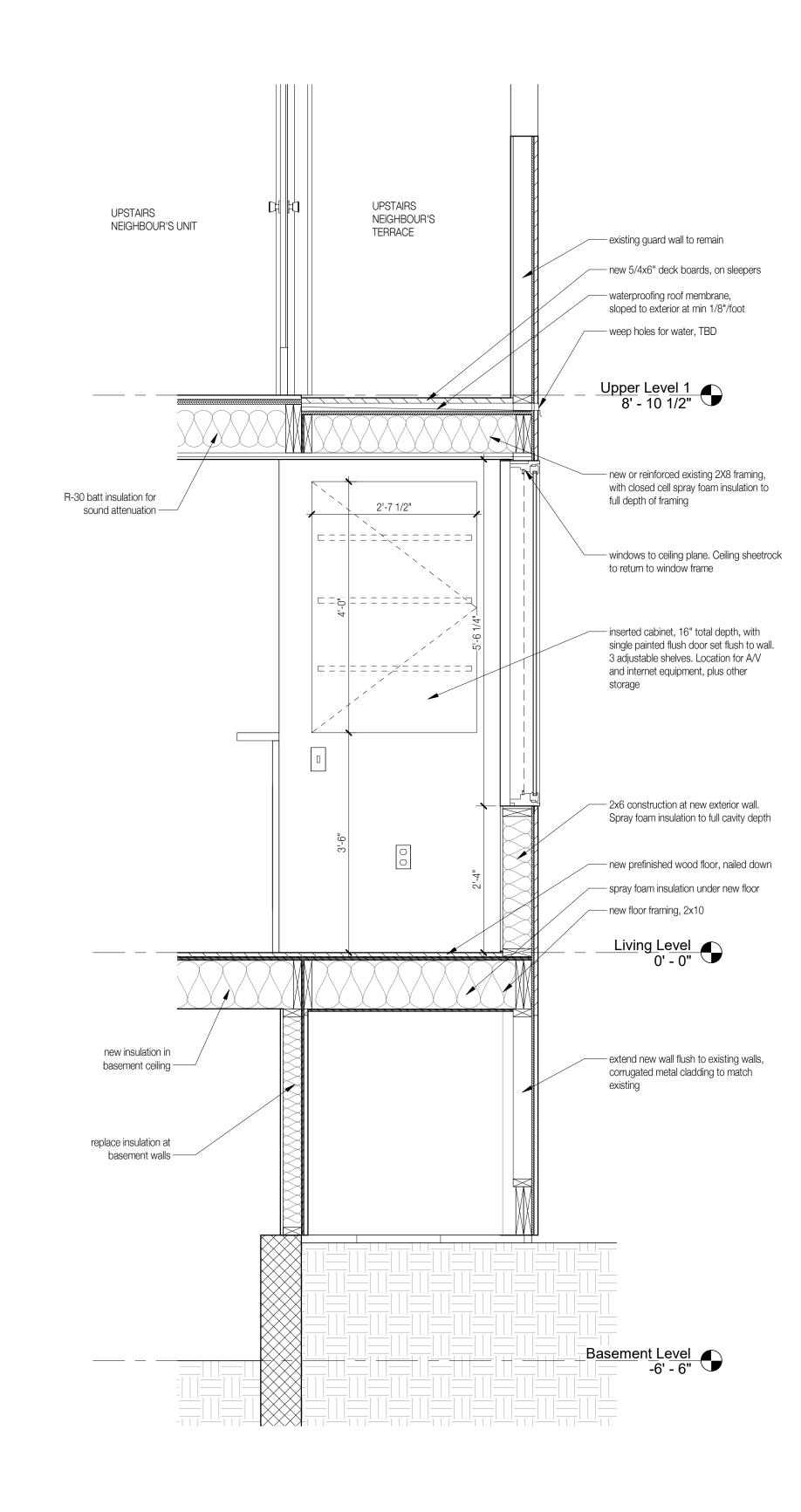
SHEET TITLE

**BUILDING SECTIONS** 

PROJECT NUMBER

SHEET NUMBER

A2.20



Detail Section at Floor Infill

3/4" = 1'-0"

ETHAN LACY // DESIGN + ARCHITECTURE

PO Box 4589 Shiprock, NM 87420 617.803.8869 ethanlacy@gmail.com

STAMP



SUBMITTAL March 20, 2024 Permit Drawings

**REVISIONS** 

DESCRIPTION # DATE

Weber-Kovich Residence 747 W PACIFIC AVE UNIT 531 Telluride Lodge Telluride, CO 81435

Andrew Weber and Heather Kovich

SHEET TITLE

WALL SECTIONS

PROJECT NUMBER

2301

SHEET NUMBER

A3.10

DOOR SCHEDULE									
		DOOR SIZE							
Level	Mark	WD	HT	Sill Height	Thickness	Function	Interior Finsh	Construction Type	COMMENTS
Bedroom Level									
Bedroom Level	D-2	2' - 8"	6' - 8"	0' - 0"	0' - 1 1/2"	Interior	clear coat over clear pine	2 panel shaker style	
Bedroom Level	D-3	2' - 8"	6' - 8"	0' - 0"	0' - 1 1/2"	Interior	clear coat over clear pine	2 panel shaker style	
Bedroom Level	D-4	2' - 2"	6' - 4"	0' - 3"	0' - 0 1/2"	Interior	glass	Full Glass Inset	glass shower door
Bedroom Level	D-5	2' - 8"	6' - 8"	0' - 0"	0' - 1 1/2"	Interior	clear coat over clear pine	2 panel shaker style	
Bedroom Level	D-6	2' - 6"	6' - 8"	0' - 0"	0' - 1 1/2"	Interior	clear coat over clear pine	2 panel shaker style	
Bedroom Level	D-7	2' - 6"	6' - 8"	0' - 0"	0' - 1 1/2"	Interior	clear coat over clear pine	2 panel shaker style	
				<u> </u>			•		
Living Level									
Living Level	D-1	5' - 11"	6' - 10"	0' - 0"	0' - 2"	Exterior			

	WINDOW SCHEDULE								
Mark	Height	Width	Rough Height	Rough Width	Sill Height	Head Height	Comments		

Bedroo	m Level						
W-8	3' - 7"	3' - 0"	3' - 7 1/2"	3' - 1"	4' - 4 1/2"	7' - 11 1/2"	
W-9	4' - 0"	5' - 4"	4' - 0"	5' - 4 1/2"	3' - 6"	7' - 6"	
W-10	4' - 0"	5' - 4"	4' - 0"	5' - 4 1/2"	3' - 6"	7' - 6"	
W-11	3' - 11"	3' - 0"	3' - 11 1/2"	3' - 1"	3' - 6"	7' - 5"	
W-12	3' - 9"	5' - 10"	3' - 9"	5' - 10 1/2"	3' - 6"	7' - 3"	
Living I	_evel		,				
W-1	5' - 6"	4' - 3"	5' - 6 1/2"	4' - 4"	2' - 4"	7' - 10"	mulled to W-2
W-2	5' - 6"	2' - 8"	5' - 6 1/2"	2' - 9"	2' - 4"	7' - 10"	mulled to W-1
W-3	5' - 6"	2' - 8"	5' - 6 1/2"	2' - 9"	2' - 4"	7' - 10"	mulled to W-4
W-4	5' - 6"	4' - 3"	5' - 6 1/2"	4' - 4"	2' - 4"	7' - 10"	mulled to W-3
W-5	4' - 7"	2' - 8"	4' - 7 1/2"	2' - 9"	3' - 3"	7' - 10"	
W-6	4' - 7"	2' - 8"	4' - 7 1/2"	2' - 9"	3' - 3"	7' - 10"	
W-7	4' - 7"	2' - 8"	4' - 7 1/2"	2' - 9"	3' - 3"	7' - 10"	

				FINI	SH SCHEDULE		
Area	ROOM NO.	ROOM NAME	FLOOR	BASE	WALL	CEILING	COMMENTS
Bedroom	Level						
47 SF	23	Bathroom	Tile	1x5, painted	Tile and sheetrock, painted	Sheetrock, painted	
81 SF	18	Bedroom	Clic-loc LVT flooring	1x5, painted	Sheetrock, painted	Sheetrock, painted	
13 SF	42	Closet	Clic-loc LVT flooring	1x5, painted	Sheetrock, painted	Sheetrock, painted	
127 SF	43	Bedroom	Clic-loc LVT flooring	1x5, painted	Sheetrock, painted	Sheetrock, painted	
101 SF	44	Bedroom	Clic-loc LVT flooring	1x5, painted	Sheetrock, painted	Sheetrock, painted	
41 SF	45	Hall	Clic-loc LVT flooring	1x5, painted	Sheetrock, painted	Sheetrock, painted	
19 SF	46	Powder Room	Tile	1x5, painted	Sheetrock, painted	Sheetrock, painted	
10 SF	25	Laundry	Clic-loc LVT flooring	1x5, painted	Sheetrock, painted	Sheetrock, painted	
Living Lev							
155 SF	26	Kitchen	Pre-finished wood floor	1x5, painted	Sheetrock, painted	Sheetrock, painted	
274 SF	27	Living/Dining	Pre-finished wood floor	1x5, painted	Sheetrock, painted	Sheetrock, painted	
16 SF	29	Stair	Treads to match prefinished wood floor		Sheetrock, painted	Sheetrock, painted	
17 SF	50	Stair	Treads to match prefinished wood floor		Sheetrock, painted	Sheetrock, painted	

# NOTES:

ALL WINDOW AND DOOR DIMENSIONS SHALL BE VERIFIED IN FIELD BY THE CONTRACTOR AND REVIEWED WITH THE ARCHITECT BEFORE PLACING ORDERS FOR WINDOWS AND DOORS.

ALL EXTERIOR DOORS AND WINDOWS TO BE FACTORY FINISHED CLEAR PINE ON THE INTERIOR, CLAD FIBERGLASS OR ALUMINUM ON THE EXTERIOR, COLOR TBD

ALL INTERIOR DOORS ARE SOLID CORE, PAINTED

ETHAN LACY // DESIGN + ARCHITECTURE

PO Box 4589 Shiprock, NM 87420 617.803.8869 ethanlacy@gmail.com

# STAMP



SUBMITTAL

March 20, 2024

Permit Drawings

**REVISIONS** 

# DATE

Weber-Kovich Residence
747 W PACIFIC AVE UNIT 531

Telluride Lodge Telluride, CO 81435

Andrew Weber and Heather Kovich

SHEET TITLE

SCHEDULES

PROJECT NUMBER

2301


SHEET NUMBER

A5.10

NOTE: 3D VIEWS ARE FOR REFERENCE ONLY

DESIGN + ARCHITECTURE PO Box 4589 Shiprock, NM 87420 617.803.8869 ethanlacy@gmail.com

ETHAN LACY //



SUBMITTAL March 20, 2024 Permit Drawings

**REVISIONS** 

Weber-Kovich Residence 747 W PACIFIC AVE UNIT 531 Telluride Lodge Telluride, CO 81435

Andrew Weber and Heather Kovich

SHEET TITLE

3D VIEWS

PROJECT NUMBER 2301

SHEET NUMBER

A8.11

